

WiFi Intelligent Control Relay

Model No.	YX1010H22	YX1011H22
Specification	Internal Antenna	External Antenna
	SPDT 10A	240VAC
Operating Voltage	85-240VAC	
Degree of Protection	IP20	

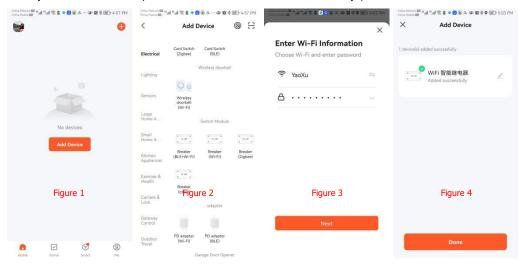
YX1 series is a WiFi control relay module specially designed and developed by our company for the field of intelligent control. It's widely used in smart home and industrial intelligent control. It adopts the most popular WiFi 2.4GHz control chip, and cooperates with powerful APP and mainstream voice assistants. Realize Bluetooth local control (even if the network is disconnected, you can also use APP local control) and remote control, allowing users to fully experience the convenient life brought by modern intelligent technology.

Button Position Explanation Normal Working Status Reset Working Status

Resetting: If product is connected to network for the first time, or if network is changed, we can press reset button (T). About 3-5S later, the green light will flash regularly, the system has been reset. Then reset the button, add a new device according to network again. Every time WiFi network is changed, a reset operation must be performed.

Adding Product Configuration Process (Figure 1 -4)

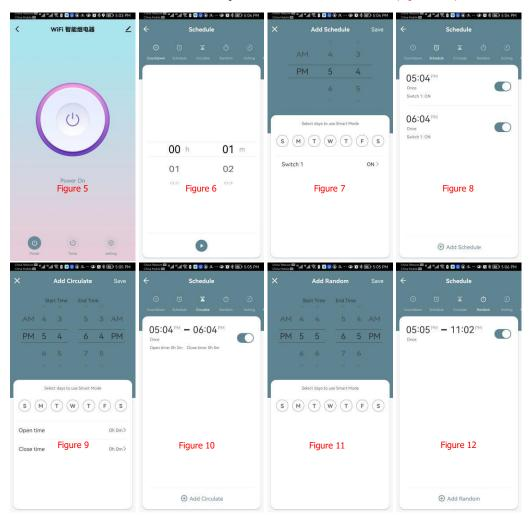
- Download and install APP (download Tuya Smart through APP store), register and log in.
- Connecting product to power and press the reset button(T). About 5S later, the green light starts to flash quickly (product is in the distribution network state), reset the reset button, and turn on Bluetooth of mobile phone (recommendation: Bluetooth distribution network is easier).
- In APP interface, click "Add Device", it will prompt "Discovering devices..." click Add, enter WiFi name and password, the device will be added automatically. (If you don't turn on the mobile phone's Bluetooth at this time, Add manually, select Electrical-Breaker (BLE+Wi-Fi), then select "confirm the indicator is blinking", select "Blink Quickly",enter WiFi name and password, the device will be added automatically.)

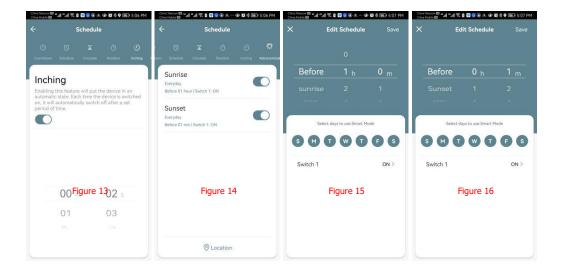


Product Function

The product has manual ON/OFF and automatic timing function

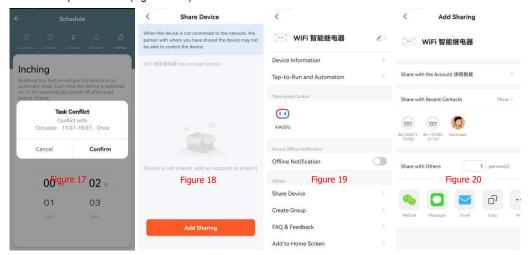
- Manual ON/OFF: Click the button on control page to turn ON/OFF the load. (Figure 5)
- ◆ Automatic Timing: Countdown, Schedule, Circulate, Random, Inching, Astronomical.
 - **❸ Countdown:** After the set time, countdown starts. When the time is up, change the state. (Figure 6)
 - ★ Schedule: Turn ON/OFF the load at the specified time. (Figure 7-8)
 - ★ Circulate: Within the specified time range, the load is turned ON and OFF repeatedly, and the duration can be set. (Figure 9-10)
 - Random: Within half an hour before and after the specified time, turn ON/OFF the load randomly. (Figure 11-12)
 - ◆ Inching: Set the execution switch, turn it on on the control page, and turn it off when time is up. (Figure 13)
- ◆ Astronomical: Turn ON/OFF the load according to the local sunrise and sunset time. (Figure 14-16)

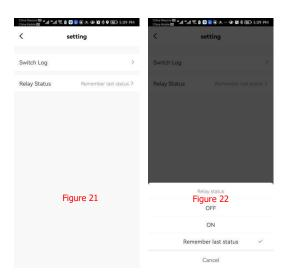




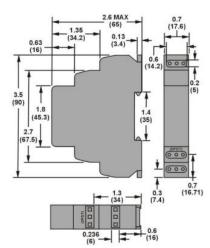
Application Skills (Figure 1-4):

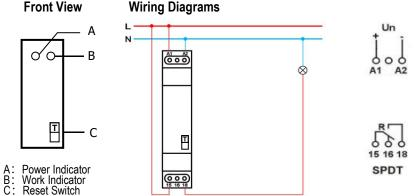
- Inching function and timing function can be used in combination, application occasions: such as controlling the bell of working. When inching function conflicts with other function settings, other functions need to be turned off. (Figure 17)
- On the control page, click edit icon in the upper right corner, click share device, and share the product with others. (Figure 18-20)
- On the control page, click Setting, select relay status (OFF, ON, Remember last status), you can set the status after power-off and power on again, whether to keep disconnected, or immediately connected, or restore the switch state before power failure. (Figure 21-22)





Dimensions





The product cooperates with the corresponding APP to realize the following functions:

Support Smart Config for fast networking

• Support multiple control types: switch, timing start and stop, cycle control, etc.

Support Bluetooth local control and remote control

- Access to mainstream voice assistants such as XiaoZhiGuanJia, XiaoDu, XiaoAi (XiaoMi), Alexa,Google Assistant and Tmall Genie
- Intranet device sharing and cloud account device sharing function

APP supports Android and iOS systems

If you experience problems, do not immediately return the unit to the store. Email the Timeguard Customer Helpline: SUE@yaoxuele.com or call the helpdesk on 0086-577-57570388

Qualified Customer Support Coordinators will be online to assist in resolving your query.

WENZHOU DERREK ELECTRIC CO.,LTD.

ZhiguangIndustryZone,LiushiTown,Yueqing, WenzhouCity,ZhejiangProvince,China Http://www.yaoxuele.com Http://www.yoshine.vip E-mail: Sue@yaoxuele.com

